ZOOMLION


ELECTRIC TELESCOPIC BOOM LIFT

Comply with CE/ANSI/CSA Standard









HIGHLIGHTS

- Customized lithium-ion battery features green, environmental protection, lownoise and zero-emission, ideal for construction and plant maintenance.
- lithium-ion batteries combined with excellent energy management systemprovide longer running time.
- Low-temperature regenerative current control and power self-adaptive control effectively improve the safety of Li-ion battery and greatly prolong the batteries service life of at least 10%.
- Provide a variety of standard charging plugs and 10A/16A/ 32A multi-power optional charging mode featuring strong charging adaptability.

 Brand-new appearance with lightweight GFRP composite material hood and integrally formed coating features anti-corrosion, heat preservation, aging resistance and easy cleaning.

 Assembled large-opening component box, open-close hood, and a variety of reserved inspection holeseasy to service.

Accurate and efficient traveling AC drive system provides strong power and stable control. Gradeability reaches 45% and motor is maintenance-free for its lifttime.

H Pri A Fi

S FEATURES

Standard Features

Horn Proportional control All motion alarm Flashing beacon Self-closing entry gate Emergency descent system Emergency stop button Secondary Guarding System Auto-leveling system On-board diagnostic system Tilt protection system Oscillating axle Load sensing system 4.3' Led display Swing-out engine tray

ROOMION

2000 LOT

Accessories & Options

Platform work light AC power to platform Air line to platform Low-temperature hydraulic oil Synthetic biodegradable hydraulic oil Non-marking tire

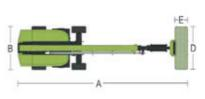
ACCESS WITH ZOOMLION GREE

Phone: 0086(731)-88353680 0086(731)-88250971 E-mail: awm@zoomlion.com Add: ZOOMLION Wangcheng Industrial Park, Tengfei Road 997, Changsha, Hunan, China Web: www.en.zoomlion.com ZOOMLION


ZOOMLION

RIC TELESCOPIC BOOM LIFTS Comply with CE/ANSI/CSA Standard 7,


Model	ZT26JE		ZT22JE	
	S	ize		
	Metric	Imperial	Metric	Imperial
Work Height	28.70m	94ft 2in	24.40m	80ft 1in
Platform Height	26.70m	87ft 7in	22.40m	73ft 6in
Horizontal Outreach	22.1m	82ft 6in	17.9m	58ft 9in
A - Stowed Length	11.91m	39ft 1in	10.3m	33ft 10in
B - Stowed Width	2.49m	8ft 2in	2.49m	8ft 2in
C - Stowed Height	2.82m	9ft 3in	2.76m	9ft 1in
D - Platform Length	2.44m	8ft	2.44m	8ft
E - Platform Width	0.91m	3ft	0.91m	3ft
Jib Length	1.83m	6ft	1.83m	6ft
F - Wheelbase	2.80m	9ft 2in	2.52m	8ft 3in
Tread	2.49m	6ft 11in	2.49m	6ft 12in
G - Ground Clearance	0.41m	1ft 4in	0.41m	1ft 4in
	Perfo	rmance		
Platform Capacity (Unrestricted/Restricted)	300/454kg	660/1000lb	300/454kg	660/1000lb
Drive Speed (Stowed)	5.5km/h	3.42mph	5.5km/h	3.42mph
Gradeability	45% (24°)		45% (24°)	
Turning Radius (Inside)	3.11m	10ft 2in	2.72m	8ft 11in
Turning Radius (Outside)	6.16m	20ft 3in	5.58m	18ft 4in
Turntable Swing	360° continuous		360° continuous	
Platform Rotation	±90°		±90°	
Tail Swing	1.61m	5ft 3in	1.61m	5ft 3in
Jib Rotation	130°(-5	55°~75°)	5°) 130° (<i>-</i> 55°~75°)	
Max. Wind Speed	12.5m/s	28mph	12.5m/s	28mph
	Po	wer		
Battery	80V		80V	
Charger	5KW/80V		5KW/80V	
Drive Motor	5.2KW		4.2KW	
Lifting Motor	ЗОКW		21KW	
Auxiliary Power	12V DC		12V DC	
Hydraulic Tank	120L	32 US gal	120L	32 US gal
	Т	ire		
Туре	15-625 Foam-filled Tires 385/65-24 Solid Tires		355/55-24.5 Foam-filled Tires 355/55 D625 Solid Tires	
	We	ight		
Gross	17600kg	39462lb	13200kg	29101lb











ZOOMLION ACCESS reserves the right to make specification and/or equipment changes without prior notification. Product specifications are updated to April, 2022.